
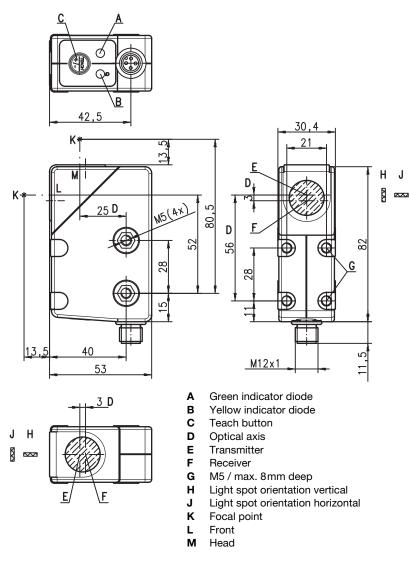
#### KRTM 20B

#### **Multicolor contrast scanner Standard**

#### **Dimensioned drawing**





 ISO 9001
 Iso Us us us us ten

 Isc 60947...
 Isc 60947...

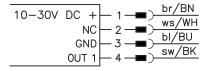
#### Accessories:

(available separately)

• Cable with M12 connector (K-D ...)

## **Electrical connection**

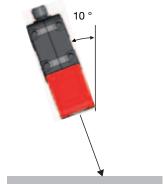
Plug connection, 4-pin



# ▲ Leuze electronic

## KRTM 20B

Specifications		Tables
in Teach-Mode Optical outlet Light spot orientation Light source <sup>2)</sup> Wavelength	13,5mm $\pm$ 3mm (from housing front edge) 1.5mm x 4mm (at a distance of 13,5mm) 1.5mm x 6.5mm (at a distance of 13,5mm) Front or head (see dimensioned drawing) vertical or horizontal (see dimensioned drawing) LEDs (red, green, blue) 640nm, 525nm, 470nm	
Timing of the sensor Internal switching frequency Internal response time Response jitter, internal Repeatability <sup>3</sup> Delay before start-up Teach process Teach delay	6kHz 83µs 33µs ≤ 300ms static 2-point ≤ 10ms	
Electrical data Operating voltage U <sub>B</sub> <sup>4)</sup> Residual ripple Output/function/2 Signal voltage high/low Output current	10 30VDC (incl. residual ripple) $\leq$ 15% of U <sub>B</sub> pin 4: GND if mark detected pin 4: U <sub>B</sub> if mark detected $\geq$ (U <sub>B</sub> -2V)/ $\leq$ 2V max. 100mA	
Open-circuit current Indicators Green LED in continuous light Green and yellow LED flashing at 3Hz Green and yellow LED flashing at 8Hz Green LED off and yellow LED flashing at 8Hz Yellow LED in continuous light	≤ 25mA ready teach event active teaching error sensor error mark detected (dependent on the teach sequence)	Diagrams
Transmitter LEDs flashing at 8Hz <b>Mechanical data</b> Front mount Through-hole mount Optics cover Weight Connection type	teaching error M5, Stainless steel, (AISI 316L), penetration depth max. 5.5mm, max. tightening torque = 2Nm M5, glass fiber reinforced, max. tightening torque = 2Nm glass 50g M12 connector, 4-pin	Remarks
Environmental data Ambient temp. (operation/storage) Protective circuit <sup>5)</sup> VDE safety class Protection class LED class Standards applied Certifications	-30°C +55°C/-30°C +70°C 2, 3 II IP 67 1 (acc. to EN 62471) IEC 60947-5-2 UL 508 <sup>4)</sup>	• Approved purpose: This product may only be used by qualified person- nel and must only be used for the approved purpose. This sensor is not a safety
Options Output pin 4 Line-teach active Error after line-teach 1) Scanning range: recommended range with 2) Average life expectancy 100,000h at an ar 3) At conveyor speed 1 m/s 4) For UL applications: for use in class 2 circ 5) 2=polarity reversal protection, 3=short-circ	nbient temperature of 25°C uits according to NEC only	<ul> <li>sensor and is not to be used for the protection of persons</li> <li>With glossy objects, the sensor is to be fastened at an inclination of approx. 10° relative to the object surface.</li> </ul>



#### KRTM 20B

#### **Multicolor contrast scanner Standard**

#### Order guide

Selection table Equipment <b>V</b>	Order code	← KRTM 20B/4.4110-S12 Part No. 50112446	KRTM 20B/2.4110-S12 Part No. 50110600	<b>KRTM 20B/4.5110-S12</b> Part No. 50112447	<b>KRTM 20B/2.5110-S12</b> Part No. 50112445
Transmitter color	white light				
	RGB (red, green, blue)	•	•	•	•
Optical outlet	front			•	•
	head	•	•		
Light spot orientation	vertical	•	•	•	•
	horizontal				
Output (OUT 1)	PNP transistor output	•		•	
	NPN transistor output		•		•
	push-pull switching output				
	IO-Link COM2				
Input (IN)	teach input				
Teach process	static 1-point				
	static 2-point	•	•	•	•
	dynamic 2-point				
Response time /	50µs / 10kHz				
Switching frequency	83µs / 6kHz	•	•	•	•
Configuration	switching threshold adjustment with EasyTune via teach button				
	remote teach, keyboard lockout and pulse stretching via pin 2				
	teach level 1, teach-level 2 via teach button	•	٠	•	•
	pulse stretching via teach button				

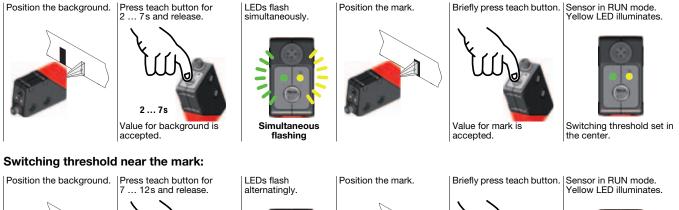
# <u>Leuze electronic</u>

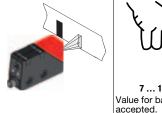
#### KRTM 20B

#### Static 2-point teach

Suitable for manual positioning of the marks (availability dependent on sensor type).

Switching threshold in center:









Value for mark is accepted.



Switching threshold is set near the mark.

### Switching threshold diagrams

#### Static 2-point teach

