110 High-speed digital type D3RF, D3IF series



Easy-to-use and low cost. The 3rd generation of high-speed fiber amplifiers.

- Industry's No. 1 Fastest high-speed response in the world (according to Feb. 2010 in-house survey) Supports cross talk prevention functions for up to 2 units, even in the fastest mode
- New generation specifications for sensing distance as well
- 100% display for better recognition of level change



Selection table

Туре	Shape	Control output Light sour	Light course	Model (Models in parenthe	eses are connector types)
туре	Shape		Light source	NPN type	PNP type
Stand-alone type	F T	Single output	4 element red LED	D3RF-TN (D3RF-TCN4)	D3RF-TP (D3RF-TCP4)
	E., p	Dual output		D3RF-TDN	D3RF-TDP
Inter-connection		Single output		D3RF-TMN (D3RF-TMCN4)	D3RF-TMP (D3RF-TMCP4)
master		Dual output		D3RF-TDMN	D3RF-TDMP
Inter-connection		Single output		D3RF-TSN (D3RF-TSCN4)	D3RF-TSP (D3RF-TSCP4)
slave		Dual output		D3RF-TDSN	D3RF-TDSP
Water detection		Single output	Infrared LED	D3IF-TN (D3IF-TCN4)	D3IF-TP (D3IF-TCP4)

• When using the CC-Link communication unit UC1-CL11, please select an inter-connection master and slave unit.

• A connector cable is not included in the connector type. If necessary, please purchase an optional JCN series.

Options/Accessories

End plate



BEF-EB01-W190 (2 pieces)



Reflective sheet

Diamond grade sheet 100 × 100 mm (adhesive type)

Connector cable



JCN-S Cable length: 2 m JCN-55 Cable length: 5 m JCN-105 Cable length: 10 m L-shaped



JCN-L Cable length: 2 m JCN-5L Cable length: 5 m JCN-10L Cable length: 10 m



Widest display in the industry.

The display area is equipped with the widest display in the industry, expanded by 4 mm compared to conventional models. The adoption of high brightness LEDs, a 7-segment display, with high brightness and high visibility even from a distance is made possible.



100% display for better recognition of level change

Display for receiving light quantity can be changed to a percentage display with one simple single action, **making changes in receiving light quantity are easy to recognize** even when linked.



[When linked] Decreases in receiving light quantity can be checked at a glance thanks to the 100% display!

> Photoelectric Sensors

Photoelectric

Sensors

Specialized Photoelectric Sensors

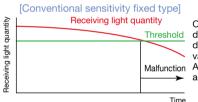
> Laser Displacement Sensors

> > Fiber Amplifiers

> > > JRF

Dual "ASC" for easy maintenance (Through Teaching or Percent Teaching)

Unique functionality in which automatic sensitivity corrections are performed when light level decreases occur due to contamination of fiber tips caused by dust, etc. After cleaning, **the threshold value is automatically restored**, so there is no need for re-teaching. *For dual output types, ASC operates only for control output 1.



Threshold Optical system becomes dirty, resulting in decreased threshold values and malfunction. Malfunction Also, teaching is necessary again after cleaning.



Monitors the receiving light quantity and automatically corrects the threshold value when decreases are confirmed. Also, after cleaning the optical system, threshold values are automatically restored to the optimal value.

tt D3RF, D3IF / Je UC1-CL11 mred. UC1-CL11 are D2RF the BRF, BIF


Cordial design to prevent misoperation

By featuring a design in which basic setup can be performed by pressing the teach button for 2 seconds and in which advanced functions are performed at deeper levels, setting changes caused by misoperation can be prevented.



"FALUX" function that suppresses fluctuations in emitting power.

A temperature correction circuit in the emitting circuit suppresses emission power fluctuations caused by temperature changes. Stable detection can be performed with little change in brightness, even immediately after turning the power on. Since the brightness of the emitting LED is constant without being influenced by the internal temperature, **heat sinks and an APC**, which accelerates the **deterioration of the LED**, become unnecessary.



Adjustable hysteresis

Hysteresis can be adjusted widely **from 1% to 40%**. This enables the sensor to be optimized for detecting slight differences in parts or applications with a lot of vibration.



Presence of electronic component lead



Detection of sheet material

Photoelectric Sensors

Specialized Photoelectric Sensors

Laser Displacement Sensors

Fiber Amplifiers			
D3RF, D3IF			
UC1-CL11			
D2RF			
BRF, BIF			
JRF			

High-speed digital type D3RF, D3IF series

No. 1 in speed and power.



High efficiency, high power LED

Optical lens with high light collection efficiency Light projected from the LED is collected by the lens, allowing more light to enter the fiber part with high efficiency.

New generation specifications for sensing distance as well

With the new built-in "FAntron DUO" processor, a long and short dual pulse width emission is realized, instead of the conventional single pulse width emissions. In addition, due to the synergistic effect of the high power LEDs and high efficiency condensing lens, sensing distance is increased a maximum of 3x compared to conventional products with diffuse types, and a maximum of 5x compared to conventional products with through-beam types. Long range detection becomes possible even for heat resistant and flexible fibers, in which until now long range detection has been difficult.

Power saving in ECO mode

Features an ECO mode that enables power saving by turning off the sub-monitor (green) and darkening the main-monitor (red).

Sensing distance comparison

With the D3RF, in which long range detection is made possible, response time settings can also reach a maximum of 8 ms (7-EL mode).

Long range detection is realized without lengthening the response time unnecessarily to several tens of ms.

	Fiber unit model	Conventional model (Long mode: 2 ms)	D3RF (7-EL mode: 8 ms)	Comparison to conventional model
e	NF-DB01 (M6 coaxial)	450 mm	1200 mm	2.7×
Diffuse type	NF-DR01 (M6 R2 mm)	350 mm	1100 mm	3.1×
ā	NF-DH01 (heat resistant 180°C)	450 mm	1250 mm	2.8×
ч ф	NF-TB01 (M4 standard)	1800 mm	4000 mm	2.2×
Through- beam type	NF-TR01 (M4 R2 mm)	800 mm	4000 mm	5×
Th	NF-TH02 (heat resistant 180°C)	1000 mm	4000 mm	4×

Super high-speed processor "FAntron DUO" Patent pending

A new, in-house developed processor that achieves both long and short dual pulse emission. Resistant to ambient light, it enables high-speed, long distance detection.

Conventional model: Single pulse emitting	D3RF: Dual pulse
Emitted light waveform	Emitted light waveform
Because light is emitted using one type of pulse, ambient light on the same pulse width or in the	D3RF is the world's first to emit and short types of pulse width

periphery can easily have an effect.

ld's first to emit light using two long of pulse width. By sampling these unique pulses 6 times, ambient light has little effect and high-speed/long range detection is made possible.

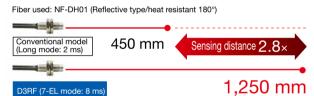
Fastest high-speed response in the world

1-HS mode 16 US (stand-alone) 22 US (linked)

Our originally developed super high-speed processor "FAntron DUO" enables the fastest speed in its class at 16 us (stand-alone/1-HS mode). It can detect over 30,000 workpieces per second.

Maximum speed during linked use is 22 µs (1-HS mode). It can prevent cross talk for up to 2 units even in maximum speed mode. Copying of setting is also possible.

Seven response times can be selected: 1-HS, 2-FS, 3-ST, 4-LG, 5-PL, 6-UL and 7-EL.





этех

More convenient, even when linked.

Cross talk prevention

Prevents malfunctions caused by cross talk by linking master and slave units to electrically shift the timing of the emitting element. Up to 12 units can be linked closely together, with up to 16 units in ECO mode.



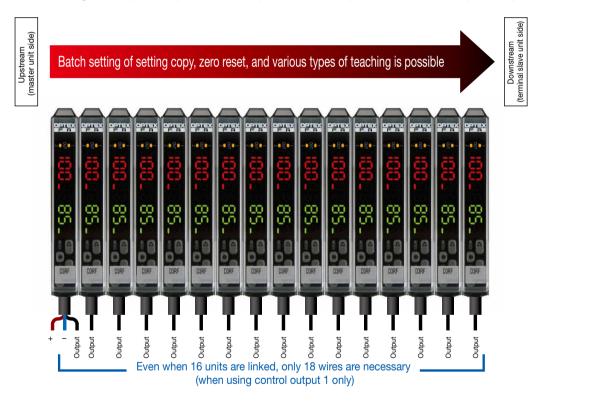
No. of units applicable to cross talk prevention (including master unit)

	Eco mode: OFF, diSP	Eco mode: rESP, ALL		
1-HS mode	2 units	4 units		
2-FS mode	4 units	8 units		
3-ST mode	4 units	8 units		
4-LG mode	8 units	16 units		
5-PL mode	8 units	16 units		
6-UL mode	12 units	16 units		
7-EL mode	12 units	16 units		
*When linked in modes with differing response times, the number of units applicable				

*When linked in modes with differing response times, the number of units applicable to cross talk prevention may decrease.

Batch setting of amplifier

Settings can be made collectively for linked (expanded) amplifiers. Zero reset and various types of teaching, as well as copying of amplifier settings from upstream (master unit side) to downstream (terminal slave unit side) can be performed.



Detection of only water is possible

Employs an infrared LED (wavelength: 1.45 μ m) for the light source that are absorbed by water. Detection of only water is made possible using water detection amplifier D3IF-TN and the specialized fiber unit shown on the right.

Through-beam type fiber units NF-TW01 (P.97) Sensing distance max. 650 mm (7-EL mode)



Detection of chemicals in transparent bottles

Diffuse type fiber units NF-DW01 (P.97) Sensing distance max. 280 mm (7-EL mode)



Detection of adhesives

²hotoelectric Sensors

113

Photoelectric Sensors

Specialized Photoelectric Sensors

Laser Displacement Sensors

Fiber Amplifiers D3RF, D3IF UC1-CL11 D2RF BRF, BIF JRF

114

Photoelectric Sensors

Photoelectric Sensors

Specialized Photoelectric Sensors

Laser Displacement **Sensors**

Fiber Amplifiers
D3RF, D3IF
UC1-CL11
D2RF
BRF, BIF

JRF

		Single		Cable type	D3RF-TN	D3RF-TMN	D3RF-TSN	D3IF-TN	
	NPN	outpu	ut	Connector type	D3RF-TCN4	D3RF-TMCN4	D3RF-TSCN4	D3IF-TCN4	
Mode		Dual out	tput	Cable type	D3RF-TDN	D3RF-TDMN	D3RF-TDSN	-	
NOU		Singl	e	Cable type	D3RF-TP	D3RF-TMP	D3RF-TSP	D3IF-TP	
	PNP	outpu	ut	Connector type	D3RF-TCP4	D3RF-TMCP4	D3RF-TSCP4	D3IF-TCP4	
		Dual out	tput	Cable type	D3RF-TDP	D3RF-TDMP	D3RF-TDSP	-	
Light	Light source				4 element red LED (wavelength 632 nm) Infrared LED (wavelength 1.4			Infrared LED (wavelength 1.45 µm)	
	1-HS mode 2-FS mode		16 µs	16 μs 16 μs (when linked 22 μs) 22 μs					
			2-F8	S mode	70 µs	70 µs (when linked 85 µs)	85 µs	70 µs	
Deen				T mode	250 μs				
time	ponse 4-LG mode		G mode	500 µs					
		5-PL mode		L mode	1 ms				
			6-UL mode		2 ms				
		-	7-El	L mode	8 ms				
Dista	Distance adjustment				Various types of teaching and manual adjustment				
Indic	ators				Single output type: Output indicator (orange) Dual output type: Output indicator (orange) ×2				
Digita	al dis	olay			7-segment, 8-digit display (red: 4-digit, green: 4-digit)				
Cont	Control output ^{*2}				NPN/PNP open collector Max. 100 mA ³ /30 VDC, residual voltage: 1.8 V or less				
Exter	nal ir	put			Teach input ^{*4} , Test input, synchronous input, counter reset input ^{*5}				
Time	Timer function				ON delay, OFF delay, one-shot, ON + OFF delay, ON + one-shot settable 0.1 to 9999 ms				
Outp	Output mode				Light ON / Dark ON selectable by setting				
No. of a	No. of connectable units (including master unit)			iding master unit)					
Conr	ectio	n type			Cable type: Cable length: 2 m Connector type: M8, 4-pin				
Insula	ation	resista	nce		20 MΩ or more (with 500 VDC)				
p S		/ voltag			12 to 24 VDC ±10%, including 10% ripple (p-p)				
r∺ ⊢			· ·	on (normally)	Single output type: 864 mW (36 mA or less at 24 V) Dual output type: 936 mW (39 mA or less at 24 V)				
			•	on (Eco ALL)	Single output type: 600 mW (25 mA or less at 24 V) Dual output type: 672 mW (28 mA or less at 24 V)				
		regula			EMC directive (2004/108/EC)				
		stand			EN 60947-5-2				
	Company standards				Noise resistance: Feilen Level 4 cleared				
⊢ ta	Ambient temperature/hu			-25 to +55°C' ⁶ / 35 to 85% RH (no freezing or condensation)					
	Ambient illuminance				Sunlight: 10000 lx or less Incandescent light: 3000 lx or less				
nenta	Vibration resistance				10 to 55 Hz; double amplitude 1.5 mm; 2 hours in each of the X, Y, and Z directions				
viron	Shock resistance				Approx. 50 G (500 m/s ²), 3 times in each of the X, Y, and Z directions				
				tion	IP50				
	Material				Housing, cover: PC				
Weig					Cable type: Approx. 71 g / Connector type: Approx. 25 g				
Included accessories			ories	3	Mounting bracket				

Inter-connection master

Inter-connection slave

Water detection

• Specifications are subject to change without prior notice for product improvement purposes.

*1. When Eco mode is set to rESP or ALL, the response time is doubled.

*2. For dual output types, the threshold value/timer and Light ON/Dark ON can be set individually for output 1 and output 2. Additionally, ASC is only available for output 1.

*3. No. of connectable units when used stand-alone or as the master unit: 2 to 3 units. Please use a load current of 50 mA or less for 4 to 8 units, and 20 mA or less for 9 to 16 units.

*4. Teaching mode from external input is a mode executed in advance by the main unit (default: 2-point teaching).

*5. The counter function is a function only for the dual output type, as counter reset input is not equipped to single output types. *6. No. of connectable units when used stand-alone or as the master unit: 2 to 3 units. Keep at -25 to +50°C for 4 to 8 units, and -25 to +45°C for 9 to 16 units.



Stand-alone type

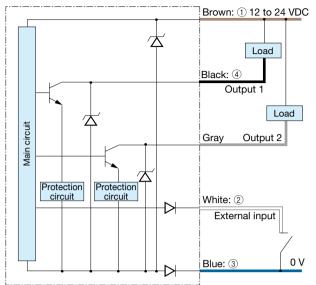
Specifications

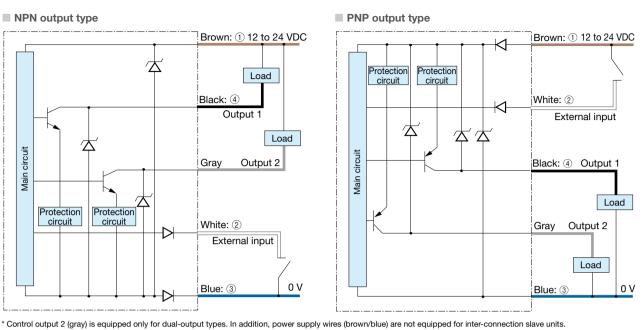
Туре

High-speed digital type D3RF, D3IF series

I/O circuit diagram

NPN output type





Photoelectric Sensors

Photoelectric Sensors

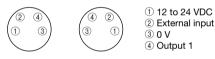
Specialized Photoelectric Sensors

Laser Displacement **Sensors**

Fiber Amplifiers
D3RF, D3IF
UC1-CL11
D2RF
BRF, BIF
JRF

Connector type

(Pin configuration) Sensor side Connector cable side

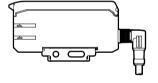


Connecting

- When not used for control output 2 or external input, cut the lead wire and wrap it individually with insulating tape, and do not connect it to any other terminal.
- ① to ④ correspond to connector pin No.

Notes

- When using a switching regulator for the power supply, be sure to ground the frame ground terminal.
- Because wiring sensor wires with high-voltage wires or power supply wires can result in malfunctions due to noise, which can cause damage, make sure to wire separately.
- Avoid using the transient state while the power is on (approx. 300 ms).
- The connector direction is set as in the diagram below when using the L-shaped connector cable. Be aware that rotation is not possible.





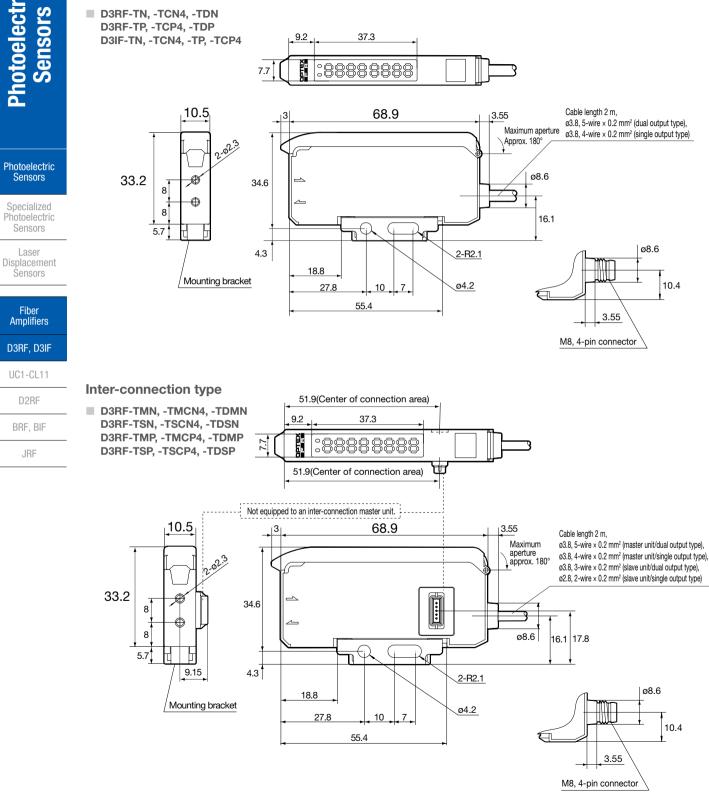
116

Photoelectric

High-speed digital type D3RF, D3IF series

Dimensions

Stand-alone type



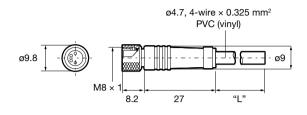
JRF

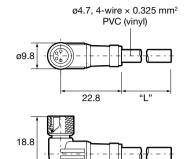
Photoelectric L Sensors L

Connector cable (optional)

JCN-S, JCN-5S, JCN-10S

JCN-L, JCN-5L, JCN-10L





Photoelectric Sensors

Specialized Photoelectric Sensors

Laser Displacement Sensors

